
e press™ Newsletter



Volume 12, Number 9 Winter 2006

DSI's express : FCS for FCS

Full Circle Software for Future Combat Systems



Because DSI's **eXpress** software has been designed precisely to aid engineers in developing and assessing the health

FUTURE COMBAT SYSTEMS
One Team-The Army/Defense/Industry

management capability of large-scale integrated projects, it is not surprising that eXpress is already being widely used by FCS developers. Not only are all of the major FCS land vehicle contractors using eXpress for the integration of diagnostics/prognostics information, but many of the other programs supporting FCS (such as NLOS and Joint Tactical Radio Systems, or JTRS) are also working with eXpress. Although it is still early in the FCS development cycle, express is already on the job-in fact, when all is said and done, eXpress will have provided FCS diagnostic engineers with useful (and often essential) feedback during nearly all phases of the product "spiral" development cycle.

The ability to contract DSI's expert services is a key consideration behind many companies' decision to use the **eXpress** software on large-scale projects like FCS. DSI's modeling and analysis experts not only have the trust of industry, but are one of the main reasons behind DSI's enormous success over the years. When you have a tough or time-critical diagnostic activity, consider having an expert DSI "coach" in your corner — our first-class services will help you go the Full Cycle!

Future Combat Systems

ONE TEAM-THE ARMY/DEFENSE/INDUSTRY

Inside this Issue...

eXpress 5.10 Release	1-3
Training Schedule	3
AutoTestCon 2005	4



New **express** Release sets Higher Standard

A Higher Standard - DSI International has just released a very significant upgrade of its **eXpress** Software to all of its Licensees, instantly making the new **eXpress** 5.10 the industry's most widely used Diagnostic Modeling tool.

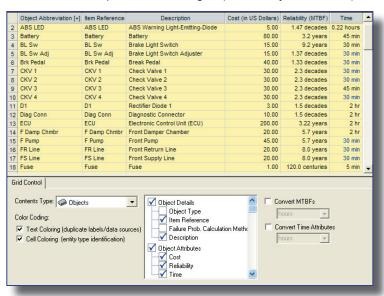
As a world-wide audience of over 450 people witnessed during our 15 Web Conferencing Previews conducted during the month of July, **eXpress** 5.10 offers many new capabilities and user-friendly features, many of which are in direct response to requests by industry.

Just a few of the new features in **eXpress** version 5.10 include:

- **Enhanced State Handling**
- Spreadsheet-like Editing using Grid View
- Modification of Failure Rates using Duty Cycle Lists
- Strategy Automation / Fault Insertion
- Manual Manipulation of Test Sequences
- XML Formats for Main Analysis Reports
- **New DiagML Options Dialog**

Ease-of-Use Enhancement - With a primary focus on ease-of-use enhancements, software design engineering at DSI has listened to the eXpress user community and addressed many of the more time intensive operations associated with model development, editing and diagnostics generation. These enhancements provide the user significant time saving capabilities to streamline workflow, globally edit / update model attributes and perform "single-click" operations.

Grid View - One of the most powerful features in eXpress 5.10 is Grid View—a new editing mode that allows design data to be viewed and modified in a spreadsheet-like grid (shown in yellow below).

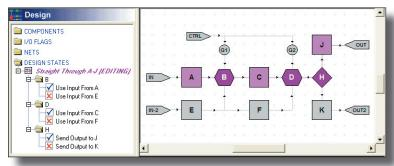


By copying and pasting values within Grid View, the analyst can rapidly make batch changes that would otherwise be repetitive and labor-intensive to perform. Likewise, Grid View's Find and Replace operation provides a powerful ability to make text changes across an entire design. And if you make a mistake, the Undo operation is only a right-click away.

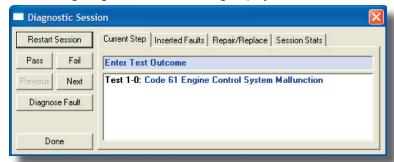
Grid View is particularly useful for reviewing data for accuracy. Attributes are color-coded based on source (imported values are green, default values are blue). Color-coding is also used to point out duplicate abbreviations—red is used when the duplication is potentially serious (such as ports on an object with the same name) and blue when it is benign (such as the same test name appearing in two different test sets).

Not only is Grid View a powerful editing tool, but data can also be easily exported to Microsoft Excel where it can then be incorporated into reports, imported into other Systems Engineering tools, or even edited and re-imported into eXpress.

Enhanced State Handling - The object states capability has been extended through the introduction of design states, hierarchical states, and mutually-exclusive object states. A design state is a new **eXpress** element that defines a particular combination of object state settings for a given design. The example below depicts a design state that constrains functional flow to the path between the input flag IN and the output flag OUT. Design states can be used locally (in test definitions) or inherited hierarchically for use in higher design levels. Design states can be manually created for each configuration of interest or automatically created using the *Auto-Create* feature.

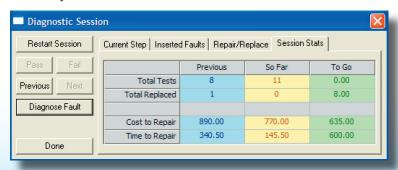


Strategy Automation / Fault Insertion -The new Strategy Automation feature allows the analyst to verify and demonstrate the accuracy of a diagnostic strategy by inserting faults and then either walking through the test strategy step-by-step or asking eXpress to automatically isolate the inserted faults. When this feature is invoked, the following Diagnostic Session dialog displays:



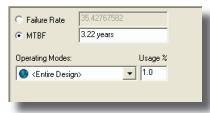
The analyst can walk through a diagnostic strategy step-by-step by clicking on the Pass and Fail buttons to respond to each test until a fault group is isolated. As test outcomes are entered, the corresponding node is highlighted in the Diagnostic Flow Diagram and the colors in the drawing window are updated to reflect the current status of each object.

At the completion of each diagnostics session, the session statistics are readily available:



Duty Cycles - Duty cycle lists are a feature new to eXpress 5.10 that allow the analyst to define sets of factors by which raw failure rates can be multiplied to account for different levels of usage within a design. If a component's failure rate is given in terms of *that component's usage* (for instance, when an engine's MTBF is defined in hours of engine use), a duty cycle list can be used to define the overall percentage of time that the object or function is used. An operating mode can then be set up to use that duty cycle list. When the operating mode is used in a Diagnostic or FMECA study, the "raw" failure rate will be multiplied by the corresponding percentage in the duty cycle list. With this feature, different failure rates can be established for an object or function in different operating modes. In previous releases of *express*, the user had to "cook" the failure rates externally and could only modify these values "automatically" by changing data sources.

The individual usage percentages in each duty cycle list can be edited in Grid View (as previously discussed) or, when the duty cycle list has been associated with an operating mode, on



the Reliability window on the Attributes panel as shown.

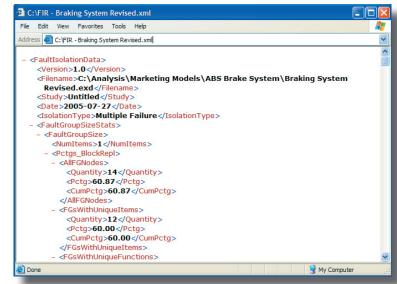
Duty Cycles can also be established hierarchically and selectively invoked for lower level assemblies and linked.



XML Output Formats for Analysis Reports - The Detection Order, Detection Coverage, Fault Isolation and Fault Group Details reports can now be generated in alternative formats. When each of these reports are invoked, a new *Report Format* drop-box appears on the report option dialog as shown in the red oval.

Fault Isolation Report Section Control Include Fault Group Size Percentages Fault Group Counting Method Fault Groups with Unique Functions Include Isolation Cost and Time Statistics Include Tests to Detect/Isolate a Failure Report Format: XML Report Security Security Security Security Lambda Search Options Comparison Method Next Highest Item Comparison Ratio 1 Maximum Counted 1000

Once the analyst has established the destination file, **eXpress** will generate an XML file containing the report. This file can be viewed using a variety of external tools. In the following example, an XML version of the Fault Isolation report is displayed in Microsoft Internet Explorer:



These are just a few of the many new enhancements and features found in *eXpress* 5.10. Please contact DSI for additional information. For our customers who already have upgraded to 5.10, please see the release notes (on the *eXpress* 5.10 CD, or in the Login area of the DSI Website) which detail all of these new exciting capabilities.

Training Schedule

Course Number	Pre- requisite	Course Description	Dates	Location	POC
100		System Diagnostics Concepts and Applications	30 Jan, 2006	Orange, CA	Denise Aguinaga , DSI
110	100	Basic Modeling & Introduction to Testing	30 Jan, 2006	Orange, CA	Denise Aguinaga , DSI
120	110	Introduction to Testing & Analysis	2 Feb, 2006	Orange, CA	Denise Aguinaga , DSI
Specialized		On-Site Training - Raytheon	6-10 Feb, 2006	TX	Call DSI for Details
Specialized		On-Site Training - General Dynamics Land Systems	13-17 Feb, 2006	MI	Call DSI for Details
100		System Diagnostics Concepts and Applications	17 Apr, 2006	Orange, CA	Denise Aguinaga , DSI
110	100	Basic Modeling & Introduction to Testing	17 Apr, 2006	Orange, CA	Denise Aguinaga , DSI
120	110	Introduction to Testing & Analysis	20 Apr, 2006	Orange, CA	Denise Aguinaga , DSI
200	120	Advanced Diagnostic Development & Assessment	22 May, 2006	Orange, CA	Denise Aguinaga , DSI
205	200	Advanced Test Development & Importing	24 May, 2006	Orange, CA	Denise Aguinaga , DSI
210	205	Advanced FMECA Development & Assessment	26 May, 2006	Orange, CA	Denise Aguinaga , DSI

Highlights of AutoTestCon 2005

This year's Autotestcon was held in Orlando, Florida last September. DSI wishes to publicly thank all of you who stopped by our booth and had a chance to take a peek into what we have in store for the very near future!

As many of you know, DSI's concept of prognostic/diagnostic integration and interoperability has always been to encourage industry to select a tool for its unique strengths and as a result of this focus, we are currently setting up a development plan with Impact Technologies to integrate the prognostics technology with our existing diagnostics capabilities. 2006 is our target for an initial integrated capability. This will fit with our simulation capability that was demonstrated in September. DSI and Impact Technologies are teaming on a mutual booth at the 2006 Autotestcon.

To date, our focus has been on optimizing fault detection and isolation through early design studies. This, combined with the capability to take low level, subsystem, diagnostics models and roll them up to the system level, provides high confidence for FD/FI. Our integrated FMECA provides a solid base for the diagnostics development, and also provides the needed cross check for a solid design validation. This provides the ability to observe a fault, or in the case of prognostics, to observe a functional anomaly when a time domain failure starts to occur. This is where the technology from Impact comes in. They can take the anomaly and track it to determine the point where a maintenance action needs to take place to preclude a failure. The key factor here is understanding what can be best accomplished through diagnostics and what needs to be tracked through prognostics. Today, prognostics is focusing on equipment and structures that present time related failure trends that can be analyzed and predicted based on

conditions rather than failure rate. Electronics present a major challenge for prognostics. This is why we found it important to team with a company that has the other side of the health management equation.

RAMS Symposium

January 23 – 26

Newport Beach, CA

www.rams.org

DSI is honored to be moderating the Prognostics Health Management (PHM) panel discussion at the 2006 RAMS Symposium on January 25th. The panel discussions will revolve around the integration of traditional R&M with Diagnostics and Prognostics Engineering, all within the Systems Engineering process. The drive behind this discussion is to design a product for an effective Operational run-time Health Management and Logistics Support Solution.

DSI International

1574 N. Batavia St., Bldg. 3 Orange, California 92867

Phone: (714) 637-9325 Fax: (714) 637-0584 E-mail: info@dsiintl.com

www.dsiintl.com

As the leading seller of Diagnostic Software & related Diagnostic Engineering Services, DSI understands the importance of quality service and support. To meet the needs of our customers, we offer a wide array of technical support and service programs developed to address the timecritical issues and stringent diagnostic requirements relevant on many of today's programs. DSI is ready to help with specialized software development, diagnostic modeling and analysis, prognostics and integration with any embedded Run-Time, integrated health management (IVHM, ISHM, IPHM, etc.), advanced mentoring, data management processes and a host of customizable support services to address specific customer needs.

World Wide Representatives



EADS Test & Services (UK) Ltd. Node Court Drivers End Lane Codicote Hertfordshire SG4 8TR United Kingdom

EADS Test & Services ZA Louies Breguet B.P. 06 78141

Tel: 0438-821555 keith.ellis@eads-ts.co.uk

www.eads.com

Tel: 33-1-30-30-22-10 Fax: 33-1-34-22-03-82 E-Mail: michel.schieber@seriem.fr

Velizy Villacoublay Cedex - France www.eads.com



Y-MAX . Inc. 3-9-6 Hisamoto Takatsu-ku, Kawasaki-city, Kanagawa-Ken Japan 213-0011

AAC Advanced Automation Corporation 16 Thomas Drive Rome, NY 13440

Tel. 315-336-6579 Fax. 315-337-3692 E-Mail: sales@aac-usa.com

E-Mail: salesymax@msn.com

www.aac-usa.com

Tel: 81-44-883-0009

Fax: 81-44-883-0040

A MYOUNG CORPORATION

Rm 608, World Venture II Bldg. Seoul, 153-803, Korea

Fax: 82-2-784-2387 426-5, Gasan-dong, Geumchun-gu E-Mail: myoungco@myoungco.co.kr

www.myoungco.co.kr

Tel: 82-2-784-9942



MTCS Sys. Engineering Co Ltd. 10755 Terkes View Great Falls, VA 22066

Tel: 703-932-5131 Fax: 703-948-6365 E-Mail: sales@mtcs.biz

www.mtcs.biz

The express"Newsletter is published semi-annually by DSI International

All information in this publication is used and covered by copyright and/or Trademark of DSI and/or respective manufacturers.

Readers are encouraged to reproduce articles, giving credit to DSI. Additional copies may be obtained by writing to DSI at the above address

Information relative to products or services of products described herein or of other manufacturers is accurate to the best of knowledge of DSI and does not necessarily indicate that such manufactures endorse any products or services described herein.

Interested individuals should investigate any products or service completely before making final judgment.